

YOUR COMMERCIAL POOL SPECIALISTS



Here at Total Pool Services we believe that a successful project requires all the specialist areas to be integrated from the start of the design process. Designing and building a swimming pool is quite unlike any other building project. Our experienced team manage the entire installation process from initial design to completion, and beyond.

We have built up a respectable clientele over the years from working on projects for Park Holidays, Park Dean, UK hotel chains and Leisure centres. With years of experience and our dedicated teams of designers, engineers and project managers we have been able to deliver projects successfully.

We have a variety of services we can offer commercial clients and facilities which include:

- Equipment servicing
- Flume servicing
- Boiler and heating servicing
- Surveys and reports
- Maintenance contracts
- Water treatment systems
- Microbiological testing










CARLTON MERES POOL PROJECT



Total pool services specialise in the design, construction and maintenance of swimming pools throughout the UK.



Project Overview

Pool Size:

Main Pool 15m x 7m - 1.2m water depth

Paddling Pool 10m x 5m - 0.5m water depth

Pool construction: Spray Concrete shell

Blue mosaic blend tiled finish

Filtration:

2 x SLX 1400 Certikin Bobbin wound filters

2 x BP403 3kW / 4HP Certikin BP range Commercial pumps

1 x 30" Triton side mount filter with 2" MPV and 1 x 1.5kW Aquaspeed pump

Chemical Control

Both pools have Automatic chemicals controller systems installed.

Air Handling Unit - Delta 14 AHU











BROADLAND SANDS POOL PROJECT

Project Overview

Pool Size:

Main Pool 29m x 12m - 1m Average depth beach entry pool

Pool Refurbishment - Depth reduction, existing liner pool, relined in waterproof fibreglass tanking finished in Oyster White.

Filtration:

Full refurbishment of plant room.

Chemical Control

Automatic chemicals controller systems installed.

Air Handling Unit - Heatstar AHU & Ducting

Design & installation of pool flume.

















MARLIE FARM POOL PROJECT

Project Overview

Pool Size:

Main Pool 15m x 7m - 1.2m water depth

Paddling Pool 10m x 5m -0.5m water depth

Pool construction: Spray Concrete shell Blue mosaic blend tiled finish

Filtration:

2 x SLX 1400 Certikin Bobbin wound filters 2 x BP403 3kW / 4HP Certikin BP range Commercial pumps

1 x 30" Triton side mount filter with 2" MPV and 1 x 1.5kW Aquaspeed pump

Chemical Control

Automatic chemicals controller systems installed.

Air Handling Unit - Delta 12 AHU & Ducting







DOVERCOURT POOL PROJECT

Project Overview

Pool Size:

Main Pool 26m x 12m - 1.2m water depth

Pool construction: Spray Concrete shell Large ice white tiles with blue tile-band.

Filtration:

4 x SLX 1400 Certikin Bobbin wound filters 4 x BPH128 4.10kW / 5.5HP Certikin BP range Commercial pumps

Chemical Control

Automatic chemicals controller systems installed.

Air Handling Unit - Delta 14 AHU & Ducting


Design & installation of pool flume


















FELIXSTOWE POOL RENOVATION

Project Overview

Pool Size:

Main Pool 26m x 12m - 1.2m water depth

Pool refurbishment: Removed old glass tile-band, relined in waterproof fibreglass tanking, finished in Oyster White complete with new white coping stone sets.

Refurbishment to flume:

Cleaned, fibre-glassed over the joints, relined an flow coated finish to the existing water flume.



